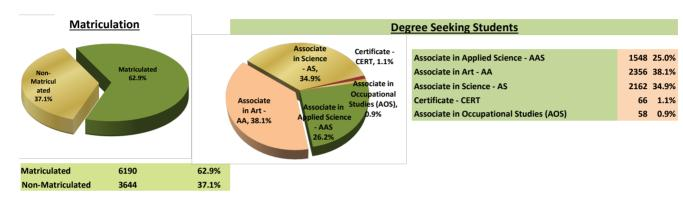

Onondaga Community College Fall 2018 - Quick Facts - All Students

Gender **Student Status** Part-Female Time Male 51.9% Time 52.0% 48.1% 48.0% Male 48.1% Full-Time Female 51.9% Part-Time 5109 52.0% 9,834

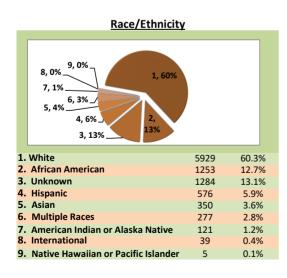
Student Status by Gender

	Full-Time		Part-Tim	ne
Male	2398	50.8%	2333	45.7%
Female	2327	49.2%	2776	54.3%
	4725	100%	5109	100%





Geographic	Distributio	n
Central NY	8860	90.1%
Onondaga	7699	86.9%
Oswego	716	8.1%
Madison	206	2.3%
Cayuga	197	2.2%
Cortland	42	0.5%
Other NY Counties	860	8.7%
Outside NY State	68	0.7%
International	39	0.4%
Unknown County	7	0.1%



Ag	ge Ranges	
21 and under	7163	72.8%
22-24	856	8.7%
25-29	731	7.4%
30-49	959	9.8%
50+	118	1.2%
Unknown	7	0.1%
		_
	21 and unde	
	73%	'