## Onondaga-Sexual Violence Prevention (SVP) Campus Climate Survey - Student

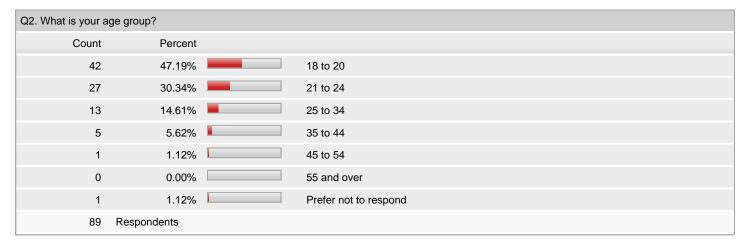
Description:

Date Created: 3/30/2017 11:25:03 AM

Date Range: 4/10/2017 12:00:00 AM - 4/28/2017 11:59:00 PM

Total Respondents: 89

Q1. Do you currently live on or off campus?				
Count	Percent			
15	16.85%	On campus		
74	83.15%	Off campus		
0	0.00%	Not applicable, exclusive distance learner		
89	Respondents			





Q4. Are you enroll	Q4. Are you enrolled this semester as a full-time or part-time student?				
Count	t Percent				
60	77.92% Full time				
17	7 22.08% Part time				
77	7 Respondents				

Q5. Including this of	Q5. Including this current year, how many years have you been enrolled at this institution?				
Count	Percent				
39	50.65%		1st Year		
24	31.17%		2nd Year		
9	11.69%		3rd Year		
3	3.90%		4th Year		
2	2.60%		5th+ Year		
77	Respondents				

Q6. My campus ha	Q6. My campus has policies and procedures specifically addressing sexual assault.				
Count	Percent				
38	48.10%		Yes		
1	1.27%		No		
40	50.63%		Not sure		
79	Respondents				

Q7. Have you received written (e.g., brochures, emails) and/or verbal information (e.g., presentations, training) from anyone at your campus about the following? (Check all that apply)

Count	Respondent %	Response %	
17	22.97%	12.41%	The definition of sexual assault
19	25.68%	13.87%	How to report a sexual assault
20	27.03%	14.60%	Where to go to get help if you or someone you know is sexually assaulted
19	25.68%	13.87%	To whom you can speak confidentially about a sexual assault
20	27.03%	14.60%	Policies prohibiting sexual assault
42	56.76%	30.66%	To my knowledge, I have not received information regarding any of the above.
74	Respondents		
137	Responses		

Q8. Which of the	Q8. Which of the following incidents do you know how to report to the college? (Check all that apply)					
Count	Respondent %	Response %				
25	32.89%	15.72%		Sexual assault		
24	31.58%	15.09%		Sexual harassment		
22	28.95%	13.84%		Domestic violence		
20	26.32%	12.58%		Dating violence		
20	26.32%	12.58%		Stalking		
48	63.16%	30.19%		I do not know how to report any of the above.		
76	Respondents					
159	Responses					

Q9. SUNY's definition of affirmative consent includes the following:"Affirmative consent is a knowing, voluntary, and mutual decision among all participants to engage in sexual activity. Consent can be given by words or actions, as long as those words or actions create clear permission regarding willingness to engage in the sexual activity. Silence or lack of resistance, in and of itself, does not demonstrate consent. The definition of consent does not vary based upon a participant's sex, sexual orientation, gender identity, or gender expression." Consent to any sexual act or prior consensual sexual activity between or with any party does not necessarily constitute consent to any other sexual act. Consent is required regardless of whether the person initiating the act is under the influence of drugs and/or alcohol. Consent may be initially given but withdrawn at any time. Consent cannot be given when a person is incapacitated, which occurs when an individual lacks the ability to knowingly choose to participate in sexual activity. Incapacitation may be caused by the lack of consciousness or being asleep, being involuntarily restrained, or if an individual otherwise cannot consent. Depending on the degree of intoxication, someone who is under the influence of alcohol, drugs, or other intoxicants may be incapacitated and therefore unable to consent. Consent cannot be given when it is the result of any coercion, intimidation, force, or threat of harm. When consent is withdrawn or can no longer be given, sexual activity must stop. Were you aware of this definition before this survey?

Count	Percent	
44	57.14%	Yes
28	36.36%	No
5	6.49%	Not sure
77	Respondents	

Q10. Can someone	Q10. Can someone who is incapacitated provide consent?				
Count	Percent				
5	6.33%		Yes		
67	84.81%		No		
7	8.86%		Not sure		
79	Respondents				

Q11. Difference between college disciplinary process and criminal justice system: There are significant differences between the college disciplinary process and the criminal justice system because they have different, important goals. In the criminal justice system, prosecutors pursue cases when they believe there is sufficient evidence to prove, beyond a reasonable doubt, that an individual has committed a criminal act. A person who is convicted of a crime will face criminal penalties, such as incarceration, probation, or the imposition of a fine. The college disciplinary process seeks to determine whether an individual has violated college policy. In this process, a preponderance of the evidence standard of proof is used to determine responsibility. A person who is found to have violated college policy may be suspended, expelled or otherwise restricted from full participation in the college community. The definition of consent described above (Affirmative Consent) is different from the Penal Law definition. Were you aware of this difference before this survey?

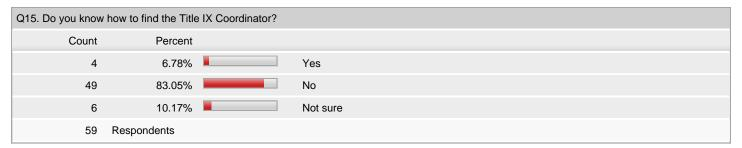
Count	Percent	
22	32.84%	Yes
37	55.22%	No
8	11.94%	Not sure
67	Respondents	

Q12. SUNY has a policy for alcohol and/or drug use amnesty in reporting sexual violence cases. The health and safety of every student at the State University of New York and its State-operated and community colleges is of utmost importance. Onondaga Community College recognizes that students who have been drinking and/or using drugs (whether such use is voluntary or involuntary) at the time that violence, including but not limited to domestic violence, dating violence, stalking, or sexual assault occurs may be hesitant to report such incidents due to fear of potential consequences for their own conduct. Onondaga Community College strongly encourages students to report incidents of domestic violence, dating violence, stalking, or sexual assault to institution officials. A bystander acting in good faith or a reporting individual acting in good faith that discloses any incident of domestic violence, dating violence, stalking, or sexual assault to Onondaga Community College officials or law enforcement will not be subject to Onondaga Community College code of conduct action for violations of alcohol and/or drug use policies occurring at or near the time of the commission of the domestic violence, dating violence, stalking, or sexual assault. Were you aware of this policy before this survey?

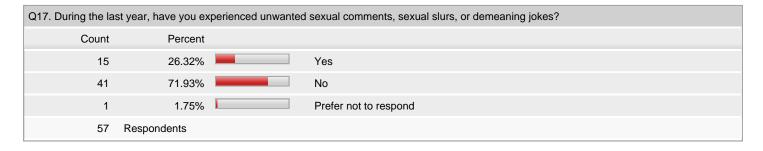
Count	Percent	
16	23.88%	Yes
45	67.16%	No
6	8.96%	Not sure
67	Respondents	

Q13. To whom ca	Q13. To whom can a victim/survivor or witness formally disclose a sexual assault on campus? (Check all that apply)					
Count	Respondent %	Response %				
21	31.34%	12.50%	Title IX Coordinator(s)			
48	71.64%	28.57%	Campus Police or Public Safety			
38	56.72%	22.62%	Counseling Center			
16	23.88%	9.52%	Student Affairs			
19	28.36%	11.31%	Human Resources			
26	38.81%	15.48%	I don't know			
67	Respondents					
168	Responses					

Q14. Which are th	ne roles of a Title IX Coordinator	in regards to sex discrin	nination/sexual assault/sexual misconduct? (Check all that apply)
Count	Respondent %	Response %	
14	21.21%	13.59%	Receiving reports
12	18.18%	11.65%	Coordinating campus response
15	22.73%	14.56%	Ensuring training/education is provided to the campus community
13	19.70%	12.62%	Providing reporting individuals with accommodations and services during an investigation
49	74.24%	47.57%	Not sure
66	Respondents		
103	Responses		



	. Availability of Sexual and Interpersonal Violence Resources Please indicate your awareness of the following on-campus and community urces: (Check all resources of which you are aware)					
Count	Respondent %	Response %				
11	19.30%	5.07%		Office of Student Conduct		
13	22.81%	5.99%		Title IX Coordinator		
45	78.95%	20.74%		Campus Police or Public Safety		
42	73.68%	19.35%		Counseling Center		
3	5.26%	1.38%		Health Educator		
15	26.32%	6.91%		Human Resources		
35	61.40%	16.13%		Local police/sheriff		
10	17.54%	4.61%		Local crisis center		
8	14.04%	3.69%		Local advocacy center		
31	54.39%	14.29%		Local health services (including hospitals)		
4	7.02%	1.84%		None of the above		
57	Respondents					
217	Responses					



## Q18. During the last year, are you aware of someone viewing your sexual activity or nakedness without your consent, or taking pictures or recordings without your consent? Count Percent 2 3.51% Yes 54 94.74% No 1 1.75% Prefer not to respond 57 Respondents

Q19. During the last year, have you received unwanted sexually suggestive digital communications, either words or images or both, including emails, texts, social media communications, or in letters or other written communications?

Count	Percent	
14	24.56%	Yes
42	73.68%	No
1	1.75%	Prefer not to respond
57	Respondents	

Q20. During the last year, has someone fondled, kissed, or rubbed up against the private areas of your body even though you did not give consent for that activity? Attempted:

Count	Percent	
6	10.53%	Yes
48	84.21%	No
3	5.26%	Prefer not to respond
57	Respondents	

Q21. During the last year, has someone fondled, kissed, or rubbed up against the private areas of your body even though you did not give consent for that activity? Completed:

Count	Percent	
4	7.02%	Yes
50	87.72%	No
3	5.26%	Prefer not to respond
57	Respondents	

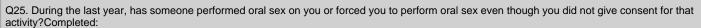
Q22. During the last year, has someone removed some of your clothes even though you did not give consent for that activity? Attempted:

	•	•	~ .	•	•	•
Count	Percent					
2	3.51%	Yes				
53	92.98%	No				
2	3.51%	Prefer not to respond	i			
57	Respondents					

Q23. During the last year, has someone removed some of your clothes even though you did not give consent for that activity? Completed:

Count	Percent	
3	5.26%	Yes
51	89.47%	No
3	5.26%	Prefer not to respond
57	Respondents	

## Q24. During the last year, has someone performed oral sex on you or forced you to perform oral sex even though you did not give consent for that activity? Attempted: Count Percent 2 3.51% Yes 54 94.74% No 1 1.75% Prefer not to respond 57 Respondents



Count	Percent	
1	1.79%	Yes
54	96.43%	No
1	1.79%	Prefer not to respond
56	Respondents	


Q26. During the last year, has someone sexually penetrated you (that is, someone put a penis or inserted fingers or objects into your vagina or anus) even though you did not give consent for that activity? Attempted:

0 ,	•	
Count	Percent	
2	3.57%	Yes
52	92.86%	No
2	3.57%	Prefer not to respond
56	Respondents	

Q27. During the last year, has someone sexually penetrated you (that is, someone put a penis or inserted fingers or objects into your vagina or anus) even though you did not give consent for that activity? Completed:

Count	Percent	
2	3.57%	Yes
53	94.64%	No
1	1.79%	Prefer not to respond
56	Respondents	


## Q28. For the most recent incident, did you know the person? Count Percent 7 38.89% Yes 10 55.56% No 1 5.56% No Not sure 18 Respondents



Q30. Did you tell a	Q30. Did you tell anyone about the most recent incident?					
Count	Percent					
4	23.53%	Yes				
13	76.47%	No				
0	0.00%	Prefer not to respond	I			
17	Respondents					

Q31. For the mos	t recent incident, how wou	uld you best describe you	ur relationship to the	e person(s) at the time of the incident? (Check all that apply)
Count	Respondent %	Response %		
0	0.00%	0.00%		Stranger
3	42.86%	33.33%		No prior relationship, but someone known to me (acquaintance)
2	28.57%	22.22%		Non-romantic friend
0	0.00%	0.00%		Family member
0	0.00%	0.00%		Coworker/Employer/Supervisor
0	0.00%	0.00%		College Professor/Instructor
0	0.00%	0.00%		Other college staff
2	28.57%	22.22%		Other college student
1	14.29%	11.11%		Casual or first date
0	0.00%	0.00%		Current romantic partner, including spouse
0	0.00%	0.00%		Ex-romantic partner, including former spouse
1	14.29%	11.11%		Other
0	0.00%	0.00%		Unsure
0	0.00%	0.00%		Prefer not to respond
7	Respondents			
9	Responses			

Who did you	tell about the most recent	incident? (Check all that	at apply)
Count	Respondent %	Response %	
1	25.00%	9.09%	Roommate or housemate
4	100.00%	36.36%	Friend
1	25.00%	9.09%	Romantic partner
0	0.00%	0.00%	Parent or guardian
1	25.00%	9.09%	Other family member
0	0.00%	0.00%	Peer advisor/educator
0	0.00%	0.00%	Title IX Coordinator
1	25.00%	9.09%	Campus counselor/counseling service
0	0.00%	0.00%	Violence prevention staff
0	0.00%	0.00%	Campus Advocacy Center staff
0	0.00%	0.00%	Private, off campus counselor
0	0.00%	0.00%	Faculty, administrator, staff
1	25.00%	9.09%	Campus Police or Public Safety
1	25.00%	9.09%	Local police/law enforcement
1	25.00%	9.09%	Local or national sexual assault hotline
0	0.00%	0.00%	Pastor, Minister, Rabbi, Imam, or other clergy
0	0.00%	0.00%	On-campus health services/medical staff
0	0.00%	0.00%	Health educator
0	0.00%	0.00%	Off campus health service, hospital, etc.
0	0.00%	0.00%	Other
0	0.00%	0.00%	Prefer not to respond
4	Respondents		
11	Responses		




Q34. It is common to have mixed feelings when deciding whether or not to share your experience with someone else. Did any of the following thoughts or concerns cross your mind when you decided not to report or otherwise share your experience? (Check all that apply)

or concerne crees	your mina when you dec	laca flot to report or othe	i wisc silaic your ch	perience? (Grieck all that apply)
Count	Respondent %	Response %		
3	23.08%	7.50%		I did not recognize it as a sexual assault at the time.
0	0.00%	0.00%		I was afraid I might be punished for other things I was doing at the time (e.g., drinking underage, using drugs, etc.).
2	15.38%	5.00%		I was concerned that others would find out (e.g., friends, faculty, family, etc.).
0	0.00%	0.00%		I was worried that if I told someone at my campus, the administration would take action on their own without my permission.
6	46.15%	15.00%		I did not think it was important enough.
3	23.08%	7.50%		I worried that it was partly my fault.
2	15.38%	5.00%		I was ashamed or embarrassed.
1	7.69%	2.50%		I did not think I would be believed.
3	23.08%	7.50%		I thought I would be blamed for what happened.
1	7.69%	2.50%		I feared the person who did it would try to hurt me again in some way.
2	15.38%	5.00%		I did not know the reporting procedure on campus.
2	15.38%	5.00%		I did not trust the campus to take appropriate action.
4	30.77%	10.00%		I did not trust the police to take appropriate action.
0	0.00%	0.00%		Someone told me not to report.
10	76.92%	25.00%		I just did not want to deal with it.
1	7.69%	2.50%		None of the above
0	0.00%	0.00%		Prefer not to respond
13	Respondents			
40	Responses			

Count	Respondent %	Response %	
5	9.09%	5.56%	Was very angry towards you such that you felt threatene or genuinely fearful
9	16.36%	10.00%	Called you derogatory names (e.g. fat, stupid, ugly, etc.)
9	16.36%	10.00%	Did not want you to see, talk to, or spend time with other (e.g., family, friends, etc.)
5	9.09%	5.56%	Forced, or tried to force, making decisions for you that should have been your own to make (e.g., what to wear, food to eat or not eat, acceptable friends, etc.
4	7.27%	4.44%	Scratched, slapped, hit, bit, kicked or was otherwise physically abusive
2	3.64%	2.22%	Took control of your phone or other electronic communication device(s) to isolate, control, or otherwise punish you
3	5.45%	3.33%	Kept in-depth, unwanted, or invasive track of you and you life (e.g., activities, locations, etc.)
1	1.82%	1.11%	Choked or tried to choke you; assaulted, or tried to assa or threatened to assault you with a knife, gun, etc.
3	5.45%	3.33%	Made other threats of physical harm
1	1.82%	1.11%	Threatened to out you in one or more ways (e.g., sexual orientation, undocumented status, medical condition(s), etc.) to your family, friends, others
1	1.82%	1.11%	Threatened to share intimate videos or allow others to observe intimate videos
0	0.00%	0.00%	Threatened to hurt you or your friends
8	14.55%	8.89%	Threatened to hurt themselves, or commit suicide, in ord to influence you
35	63.64%	38.89%	None of the above
4	7.27%	4.44%	Prefer not to respond
55	Respondents		
90	Responses		

Q36. Did you tell a	Q36. Did you tell anyone about the most recent incident?					
Count	Percent					
5	31.25%	Yes				
11	68.75%	No				
0	0.00%	Prefer not to respond				
16	Respondents					

Q37. Who did you	tell? (Check all that appl	у)	
Count	Respondent %	Response %	
0	0.00%	0.00%	Roommate or housemate
4	80.00%	30.77%	Friend
2	40.00%	15.38%	Romantic partner
3	60.00%	23.08%	Parent or guardian
2	40.00%	15.38%	Other family member
0	0.00%	0.00%	Peer advisor/educator
0	0.00%	0.00%	Title IX Coordinator
0	0.00%	0.00%	Campus counselor/counseling service
0	0.00%	0.00%	Violence prevention staff
0	0.00%	0.00%	Campus Advocacy Center staff
2	40.00%	15.38%	Private, off campus counselor
0	0.00%	0.00%	Faculty, administrator, staff
0	0.00%	0.00%	Campus Police or Public Safety
0	0.00%	0.00%	Local police/law enforcement
0	0.00%	0.00%	Local or national sexual assault hotline
0	0.00%	0.00%	Pastor, Minister, Rabbi, Imam, or other clergy
0	0.00%	0.00%	On-campus health services/medical staff
0	0.00%	0.00%	Health educator
0	0.00%	0.00%	Off campus health service, hospital, etc.
0	0.00%	0.00%	Other
0	0.00%	0.00%	Prefer not to respond
5	Respondents		
13	Responses		



Q39. It is common to have mixed feelings when deciding whether or not to share your experience with someone else. Did any of the following thoughts or concerns cross your mind when you decided not to report or otherwise share your experience? (Check all that apply)

Count         Respondent %         Response %           4         36.36%         20.00%         I did not recognize it as dating violence at the time.           0         0.00%         I was afraid I might be punished for other things I was doing at the time (e.g., drinking underage, using drugs, etc.).           0         0.00%         I was concerned that others would find out (e.g., friends, faculty, family, etc.).           0         0.00%         I was worried that if I told someone at my campus, the administration would take action on their own without my permission.           6         54.55%         30.00%         I did not think it was important enough.           1         9.09%         5.00%         I worried that it was partly my fault.           2         18.18%         10.00%         I was ashamed or embarrassed.           0         0.00%         0.00%         I thought I would be believed.           1         9.09%         5.00%         I thought I would be believed.           1         1 g.00%         1 g.00%         I thought I would be believed.           1         9.09%         5.00%         I did not think I would be believed.           1         1 g.00%         0.00%         I did not think I would be believed.           1         1 g.00%         0.00%         I did not trust the person who did it woul	or concerns cross	your mind when you dec	ded not to report or othe	i wise silale youl ex	penerice? (Check all that apply)
1	Count	Respondent %	Response %		
at the time (e.g., drinking underage, using drugs, etc.).  0 0.00% 0.00% 1 was concerned that others would find out (e.g., friends, faculty, family, etc.).  1 was worried that if I told someone at my campus, the administration would take action on their own without my permission.  1 did not think it was important enough.  1 9.09% 5.00% 1 worried that it was partly my fault.  2 18.18% 10.00% 1 worried that it was partly my fault.  1 was ashamed or embarrassed.  1 did not think I would be believed.  1 did not think I would be blamed for what happened.  1 9.09% 5.00% 1 feared the person who did it would try to hurt me again in some way.  1 did not know the reporting procedure on campus.  1 did not trust the campus to take appropriate action.  1 did not trust the campus to take appropriate action.  1 did not trust the police to take appropriate action.  2 description.  3 description.  4 description.  4 description.  5 description.  6 ligit not trust the police to take appropriate action.  1 just did not want to deal with it.  1 9.09% 5.00% None of the above  9 refer not to respond	4	36.36%	20.00%		I did not recognize it as dating violence at the time.
faculty, family, etc.).    1 was worried that if I told someone at my campus, the administration would take action on their own without my permission.    6	0	0.00%	0.00%		
administration would take action on their own without my permission.  6 54.55% 30.00% I did not think it was important enough.  1 9.09% 5.00% I worried that it was partly my fault.  2 18.18% 10.00% I was ashamed or embarrassed.  0 0.00% 0.00% I did not think I would be believed.  1 9.09% 5.00% I thought I would be blamed for what happened.  1 9.09% 5.00% I feared the person who did it would try to hurt me again in some way.  0 0.00% 0.00% I did not know the reporting procedure on campus.  1 did not know the reporting procedure on campus.  1 did not trust the campus to take appropriate action.  0 0.00% 0.00% I did not trust the police to take appropriate action.  5 45.45% 25.00% I just did not want to deal with it.  1 9.09% 5.00% None of the above  Prefer not to respond	0	0.00%	0.00%		, <b>3</b>
1       9.09%       5.00%       I worried that it was partly my fault.         2       18.18%       10.00%       I was ashamed or embarrassed.         0       0.00%       0.00%       I did not think I would be believed.         0       0.00%       I thought I would be blamed for what happened.         1       9.09%       5.00%       I feared the person who did it would try to hurt me again in some way.         0       0.00%       I did not know the reporting procedure on campus.         0       0.00%       I did not trust the campus to take appropriate action.         0       0.00%       I did not trust the police to take appropriate action.         0       0.00%       Someone told me not to report.         5       45.45%       25.00%       I just did not want to deal with it.         1       9.09%       5.00%       None of the above         0       0.00%       Prefer not to respond	0	0.00%	0.00%		administration would take action on their own without my
2 18.18% 10.00% I was ashamed or embarrassed. 0 0.00% 0.00% I did not think I would be believed. 0 0.00% 0.00% I thought I would be blamed for what happened. 1 9.09% 5.00% I feared the person who did it would try to hurt me again in some way. 0 0.00% 0.00% I did not know the reporting procedure on campus. 0 0.00% 0.00% I did not trust the campus to take appropriate action. 0 0.00% 0.00% I did not trust the police to take appropriate action. 0 0.00% 0.00% Someone told me not to report. 5 45.45% 25.00% I just did not want to deal with it. 1 9.09% 5.00% None of the above 0 0.00% 0.00% Prefer not to respond	6	54.55%	30.00%		I did not think it was important enough.
0         0.00%         0.00%         I did not think I would be believed.           0         0.00%         0.00%         I thought I would be blamed for what happened.           1         9.09%         5.00%         I feared the person who did it would try to hurt me again in some way.           0         0.00%         0.00%         I did not know the reporting procedure on campus.           0         0.00%         I did not trust the campus to take appropriate action.           0         0.00%         I did not trust the police to take appropriate action.           0         0.00%         Someone told me not to report.           5         45.45%         25.00%         I just did not want to deal with it.           1         9.09%         5.00%         None of the above           0         0.00%         Prefer not to respond	1	9.09%	5.00%		I worried that it was partly my fault.
0       0.00%       0.00%       I thought I would be blamed for what happened.         1       9.09%       5.00%       I feared the person who did it would try to hurt me again in some way.         0       0.00%       I did not know the reporting procedure on campus.         0       0.00%       I did not trust the campus to take appropriate action.         0       0.00%       I did not trust the police to take appropriate action.         0       0.00%       Someone told me not to report.         5       45.45%       25.00%       I just did not want to deal with it.         1       9.09%       5.00%       None of the above         0       0.00%       Prefer not to respond	2	18.18%	10.00%		I was ashamed or embarrassed.
1 9.09% 5.00% I feared the person who did it would try to hurt me again in some way.  0 0.00% 0.00% I did not know the reporting procedure on campus.  0 0.00% 0.00% I did not trust the campus to take appropriate action.  0 0.00% 0.00% I did not trust the police to take appropriate action.  0 0.00% Someone told me not to report.  5 45.45% 25.00% I just did not want to deal with it.  1 9.09% 5.00% None of the above  0 0.00% Prefer not to respond	0	0.00%	0.00%		I did not think I would be believed.
Some way.	0	0.00%	0.00%		I thought I would be blamed for what happened.
0       0.00%       0.00%       I did not trust the campus to take appropriate action.         0       0.00%       0.00%       I did not trust the police to take appropriate action.         0       0.00%       0.00%       Someone told me not to report.         5       45.45%       25.00%       I just did not want to deal with it.         1       9.09%       5.00%       None of the above         0       0.00%       Prefer not to respond         11       Respondents	1	9.09%	5.00%		, , ,
0       0.00%       0.00%       I did not trust the police to take appropriate action.         0       0.00%       0.00%       Someone told me not to report.         5       45.45%       25.00%       I just did not want to deal with it.         1       9.09%       5.00%       None of the above         0       0.00%       Prefer not to respond         11       Respondents	0	0.00%	0.00%		I did not know the reporting procedure on campus.
0       0.00%       0.00%       Someone told me not to report.         5       45.45%       25.00%       I just did not want to deal with it.         1       9.09%       5.00%       None of the above         0       0.00%       Prefer not to respond         11       Respondents	0	0.00%	0.00%		I did not trust the campus to take appropriate action.
5 45.45% 25.00% I just did not want to deal with it.  1 9.09% 5.00% None of the above  0 0.00% Prefer not to respond  11 Respondents	0	0.00%	0.00%		I did not trust the police to take appropriate action.
1 9.09% 5.00% None of the above 0 0.00% Prefer not to respond 11 Respondents	0	0.00%	0.00%		Someone told me not to report.
0 0.00% 0.00% Prefer not to respond  11 Respondents	5	45.45%	25.00%		I just did not want to deal with it.
11 Respondents	1	9.09%	5.00%		None of the above
·	0	0.00%	0.00%		Prefer not to respond
20 Responses	11	Respondents			
	20	Responses			

Q40. In the past year, has anyone- from a stranger to a friend or current or ex-partner- repeatedly followed you, watched you, texted, called, written, e-mailed, or communicated with you in ways that seemed obsessive and made you afraid or concerned for your safety?

Count	Percent	
9	16.36%	Yes
45	81.82%	No
1	1.82%	Prefer not to respond
55	Respondents	

Count	Respondent %	Response %	
0	0.00%	0.00%	Stranger
7	77.78%	70.00%	No prior relationship, but someone known to me (acquaintance)
1	11.11%	10.00%	Non-romantic friend
0	0.00%	0.00%	Family member
0	0.00%	0.00%	Coworker/Employer/Supervisor
0	0.00%	0.00%	Mentor
0	0.00%	0.00%	Professor
0	0.00%	0.00%	Administrator or staff
0	0.00%	0.00%	Athletic team member
0	0.00%	0.00%	Member of a campus club or organization
0	0.00%	0.00%	Member of student government
0	0.00%	0.00%	Member of a band, concert group, or other performing ensemble
1	11.11%	10.00%	At the time, was a former dating partner, sexual partne spouse
1	11.11%	10.00%	At the time was a current dating partner, sexual partner spouse
0	0.00%	0.00%	Unsure
0	0.00%	0.00%	Other
0	0.00%	0.00%	Prefer not to respond
9	Respondents		
10	Responses		

Q42. Did you tell a	Q42. Did you tell anyone about the most recent incident?						
Count	Percent						
1	11.11%	Yes					
7	77.78%	No					
1	11.11%	Prefer not to respond					
9	Respondents						

		here you felt afraid or concerned for your safety? (Check all that apply)
Count	Percent	
0	0.00%	Roommate or housemate
1	100.00%	Friend
0	0.00%	Romantic partner
0	0.00%	Parent or guardian
0	0.00%	Other family member
0	0.00%	Peer advisor/educator
0	0.00%	Title IX Coordinator
0	0.00%	Campus counselor/counseling service
0	0.00%	Violence prevention staff
0	0.00%	Campus Advocacy Center staff
0	0.00%	Private, off campus counselor
0	0.00%	Faculty, administrator, staff
0	0.00%	Campus Police or Public Safety
0	0.00%	Local police/law enforcement
0	0.00%	Local or national sexual assault hotline
0	0.00%	Pastor, Minister, Rabbi, Imam, or other clergy
0	0.00%	On-campus health services/medical staff
0	0.00%	Health educator
0	0.00%	Off campus health service, hospital, etc.
0	0.00%	Other
0	0.00%	Prefer not to respond
1 F	Respondents	

Q44. Did you use y	244. Did you use your campus's formal procedures to report the incident(s)?					
Count	Percent					
0	0.00%		Yes			
0	0.00%		No			
0	0.00%		Not sure			
0	Respondents					

Q45. It is common to have mixed feelings when deciding whether or not to share your experience with someone else. Did any of the following thoughts or concerns cross your mind when you decided not to report or otherwise share your experience? (Check all that apply)

Count	Respondent %	Response %	
3	42.86%	21.43%	I did not recognize it as stalking at the time.
0	0.00%	0.00%	I was afraid I might be punished for other things I was doing at the time (e.g., drinking underage, using drugs, etc.).
0	0.00%	0.00%	I was concerned that others would find out (e.g., friends, faculty, family, etc.).
0	0.00%	0.00%	I was worried that if I told someone at my campus, the administration would take action on their own without my permission.
5	71.43%	35.71%	I did not think it was important enough.
1	14.29%	7.14%	I worried that it was partly my fault.
0	0.00%	0.00%	I was ashamed or embarrassed.
0	0.00%	0.00%	I did not think I would be believed.
0	0.00%	0.00%	I thought I would be blamed for what happened.
0	0.00%	0.00%	I feared the person who did it would try to hurt me again in some way.
0	0.00%	0.00%	I did not know the reporting procedure on campus.
0	0.00%	0.00%	I did not trust the campus to take appropriate action.
0	0.00%	0.00%	I did not trust the police to take appropriate action.
1	14.29%	7.14%	Someone told me not to report.
4	57.14%	28.57%	I just did not want to deal with it.
0	0.00%	0.00%	None of the above
0	0.00%	0.00%	Prefer not to respond
7	Respondents		
14	Responses		

Q46. Have any of t	Q46. Have any of the incidents disclosed in this survey caused you to modify your education plans?					
Count	Percent					
24	92.31%	No No				
1	3.85%	Yes, transfer				
0	0.00%	Yes, leave school				
0	0.00%	Yes, change academic program				
1	3.85%	Yes, change academic schedule and/or housing				
0	0.00%	Yes, other				
0	0.00%	Prefer not to respond				
26	Respondents					

Q47. Please consider the following behaviors. Indicate how likely or unlikely you think a fellow student is to do the following: - Express their discomfort if someone makes a joke about a person's body.

Count	Percent		
7	12.96%	Very likely	
14	25.93%	Likely	
16	29.63%	Unlikely	
12	22.22%	Very unlikely	
5	9.26%	Don't know	
54	Respondents		

Q48. Please consider the following behaviors. Indicate how likely or unlikely you think a fellow student is to do the following: - Call for help (e.g. call 911) if they hear a neighbor yelling "help."			
Count	Percent		
15	27.78%		Very likely
19	35.19%		Likely
11	20.37%		Unlikely
2	3.70%		Very unlikely
7	12.96%		Don't know
54	Respondents		

Q49. Please consider the following behaviors. Indicate how likely or unlikely you think a fellow student is to do the following: - Get help and resources for a friend who tells them that they have been assaulted.

Count	Percent	
17	31.48%	Very likely
25	46.30%	Likely
5	9.26%	Unlikely
0	0.00%	Very unlikely
7	12.96%	Don't know
54	Respondents	

Q50. Please consider the following behaviors. Indicate how likely or unlikely you think a fellow student is to do the following: - Confront a friend who tells them that they had sex with someone who was passed out or who didn't give consent.

Count	Percent	
11	20.75%	Very likely
16	30.19%	Likely
9	16.98%	Unlikely
8	15.09%	Very unlikely
9	16.98%	Don't know
53	Respondents	

Q51. Please consider the following behaviors. Indicate how likely or unlikely you think a fellow student is to do the following: - Do something to help a very drunk person who is being brought upstairs by a group of people at a party.

Count	Percent	
15	28.30%	Very likely
13	24.53%	Likely
13	24.53%	Unlikely
3	5.66%	Very unlikely
9	16.98%	Don't know
53	Respondents	

Q52. Please consider the following behaviors. Indicate how likely or unlikely you think a fellow student is to do the following: - Tell an RA or other campus authority about information they have that might help in a sexual assault case even if pressured by their friends to stay silent.
---

Count	Percent	
7	12.96%	Very likely
10	18.52%	Likely
19	35.19%	Unlikely
9	16.67%	Very unlikely
9	16.67%	Don't know
54	Respondents	

Q53. Which of the	Q53. Which of the following was true for when you first entered this college?				
Count	Percent				
37	68.52%	This was the first college I have attended			
6	11.11%	Transferred from a 2-year college			
11	20.37%	Transferred from a 4-year college			
54	Respondents				

Q54. Please indica	Q54. Please indicate your permanent residency:				
Count	Percent				
52	96.30%	New York State			
2	3.70%	Other US state besides New York			
0	0.00%	International			
54	Respondents				

Q55. What is you	Q55. What is your race/ethnicity (as you define it)? (Check all that apply)				
Count	Respondent %	Response %			
1	1.85%	1.75%		American Indian or Alaska Native	
2	3.70%	3.51%		Asian or Asian American	
3	5.56%	5.26%		Black or African American	
2	3.70%	3.51%		Hispanic or Latino/a	
0	0.00%	0.00%		Native Hawaiian or Other Pacific Islander	
46	85.19%	80.70%		White	
3	5.56%	5.26%		Prefer not to respond	
54	Respondents				
57	Responses				

Q56. What is your	gender identity?	
Count	Percent	
15	27.78%	Man
39	72.22%	Woman
0	0.00%	Trans man
0	0.00%	Trans woman
0	0.00%	Genderqueer/Gender-fluid
0	0.00%	Questioning or unsure
0	0.00%	A gender identity not listed
0	0.00%	Prefer not to respond
54	Respondents	

Q57. Which of the	following best descr	ibes your sexual orie	entation?
Count	Percent		
37	69.81%		Heterosexual
2	3.77%		Gay
3	5.66%		Lesbian
6	11.32%		Bisexual
0	0.00%		Asexual
0	0.00%		Pansexual
0	0.00%		Queer
2	3.77%		Questioning or unsure
0	0.00%		An orientation not listed
3	5.66%		Prefer not to respond
53	Respondents		

Q58. Check all that describe you:				
Count	Respondent %	Response %		
3	5.77%	5.36%		Athletic team member - varsity
1	1.92%	1.79%		Athletic team member -club sports or intramural
8	15.38%	14.29%		Fraternity, sorority, or other Greek letter organization member
9	17.31%	16.07%		First in family to go to college
5	9.62%	8.93%		Individual with a disability
0	0.00%	0.00%		Current active duty military
1	1.92%	1.79%		Military Veteran
29	55.77%	51.79%		None of the above
52	Respondents			
56	Responses			